

UNIVERSITY OF CAMBRIDGE INTERNATIONAL EXAMINATIONS General Certificate of Education

Advanced Subsidiary Level and Advanced Level

CANDIDATE NAME				
CENTRE NUMBER		CANDIDATE NUMBER		



PHYSICS 9702/35

Advanced Practical Skills 1

October/November 2011

2 hours

Candidates answer on the Question Paper.

Additional Materials: As listed in the Confidential Instructions.

READ THESE INSTRUCTIONS FIRST

Write your Centre number, candidate number and name on all the work you hand in.

Write in dark blue or black pen.

You may use a soft pencil for any diagrams, graphs or rough working.

Do not use staples, paper clips, highlighters, glue or correction fluid.

DO NOT WRITE IN ANY BARCODES.

Answer both questions.

You will be allowed to work with the apparatus for a maximum of one hour for each question.

You are expected to record all your observations as soon as these observations are made, and to plan the presentation of the records so that it is not necessary to make a fair copy of them.

You may lose marks if you do not show your working or if you do not use appropriate units.

Additional answer paper and graph paper should be used only if it becomes necessary to do so.

You are reminded of the need for good English and clear presentation in your answers.

At the end of the examination, fasten all your work securely together.

The number of marks is given in brackets [] at the end of each question or part question.

For Examiner's Use		
1		
2		
Total		

This document consists of 9 printed pages and 3 blank pages.



2

BLANK PAGE

You may not need to use all of the materials provided.

For Examiner's Use

PMT

- In this experiment you will investigate how the depth to which a beaker is submerged in 1 water depends on the mass added to the beaker.
 - (a) Measure and record the height h of the beaker as shown in Fig. 1.1.

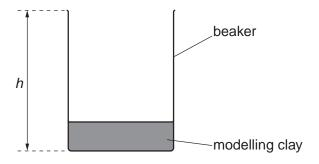


Fig. 1.1



- (b) (i) Place the beaker from (a) inside the larger container, which contains water. The beaker will float in the water and may tilt to one side.
 - Measure and record the distance d between the lowest point of the bottom of the beaker and the water surface as shown in Fig. 1.2.

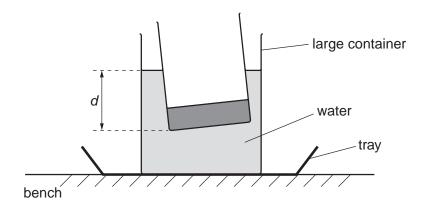


Fig. 1.2

This measurement should be taken from outside the large container.

d =[1]

(c)		refully place the $50\mathrm{g}$ mass on top of the modelling clay in the beaker. this added mass m of $50\mathrm{g}$, measure and record the new distance d .	For Examiner's
		d =	Use
		<i>a</i> =	
(d)		ange the added mass in the small beaker and measure <i>d.</i> beat this until you have six sets of readings of <i>m</i> and <i>d</i> .	
	Incl	ude values of $\frac{m}{d}$ and $\frac{1}{d}$ in your table.	

		[10	
(e)	(i)	Plot a graph of $\frac{m}{d}$ on the y-axis against $\frac{1}{d}$ on the x-axis. [3]	
	(ii)	Draw the straight line of best fit. [1	
	(iii)	Determine the gradient and <i>y</i> -intercept of this line.	
		gradient =	
		<i>y</i> -intercept =	
		[2	

	For
	Examiner's Use

(f) It is suggested that the quantities m and d are related by the equation

$$\frac{m}{d} = -\frac{A}{d} + B$$

For Examiner's Use **PMT**

where A and B are constants.

Use your answers in (a) and (e)(iii) to determine the least value of m that would be needed to completely submerge the beaker. Give an appropriate unit.

$m = \dots [2]$	

7

BLANK PAGE

Please turn over for Question 2.

You may not need to use all of the materials provided.

For
Examiner's
1100

PMT

- 2 In this experiment you will investigate how the rate of heat energy transferred from a resistor depends on the voltage across it.
 - (a) (i) Pour water into the measuring cylinder to the 50 ml mark.
 - (ii) Pour the water from the measuring cylinder into the empty beaker. Determine and record the mass *m* of water in the beaker. (1 ml of water has a mass of 1 g.)

(iii) Estimate the percentage uncertainty in *m*.

percentage uncertainty =[1]

(b) (i) Set up the circuit shown in Fig. 2.1.

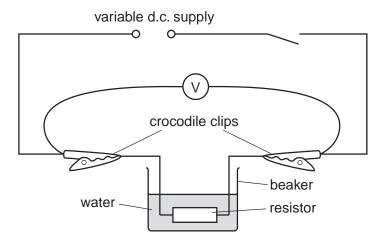


Fig. 2.1

- (ii) Adjust the output of the power supply to approximately 4V.
- (iii) Close the switch. Measure and record the voltmeter reading *V*. Open the switch.

V =[1]

(c)	Measure and record the temperature θ_1 of the water in the beaker.	For Examiner's Use
	$\theta_1 =$	
($\theta_2 =$	
(e)	$(\theta_2-\theta_1)=$	
(f)	V =	
	$\theta_1 = \dots \qquad \theta_2 = \dots \qquad \qquad (\theta_2 - \theta_1) = \dots \qquad \qquad [2]$	

(g)	It is	suggested that the relationship between V , θ_1 and θ_2 is	For
		$V^2 = k(\theta_2 - \theta_1)$	Examiner's Use
	whe	ere k is a constant.	
	(i)	Using your data calculate two values of k.	
		first value of $k = \dots$	
		second value of $k = \dots$	
	<i>a</i> n	[1]	
	(ii)	Justify the number of significant figures that you have given for your values of <i>k</i> .	
	/:::\		
	(iii)	Explain whether your results support the suggested relationship.	
		[1]	
			1

h) (i)	Describe four sources of uncertainty or limitations of the procedure for this experiment.	For Examiner's Use
	1	036
	2	
	3	
	4	
	[4]	
(ii)	Describe four improvements that could be made to this experiment. You may suggest the use of other apparatus or different procedures.	
	1	
	2	
	3	
	4	
	[4]	

12

BLANK PAGE

Permission to reproduce items where third-party owned material protected by copyright is included has been sought and cleared where possible. Every reasonable effort has been made by the publisher (UCLES) to trace copyright holders, but if any items requiring clearance have unwittingly been included, the publisher will be pleased to make amends at the earliest possible opportunity.

University of Cambridge International Examinations is part of the Cambridge Assessment Group. Cambridge Assessment is the brand name of University of Cambridge Local Examinations Syndicate (UCLES), which is itself a department of the University of Cambridge.